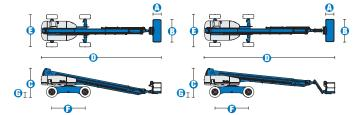


## **SELF-PROPELLED TELESCOPIC BOOMS** S<sup>™</sup>-120 & S<sup>™</sup>-125

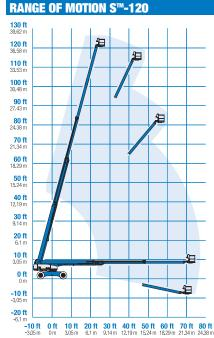


# **Specifications**

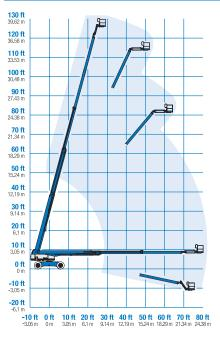


MODELS	S™-120		S™-125	
MEASUREMENTS	US	Metric	US	Metric
Working height maximum*	126 ft	38.58 m	131 ft 2 in	40.15 m
Platform height maximum	120 ft	36.58 m	125 ft 2 in	38.15 m
Horizontal reach maximum	75 ft	22.86 m	80 ft	24.38 m
Below ground reach	6 ft 6 in	1.98 m	10 ft 9 in	3.27 m
A Platform length - 8 ft model	3 ft	.91 m	3 ft	.91 m
Platform length - 6 ft model	2 ft 6 in	.76 m	2 ft 6 in	.76 m
B Platform width - 8 ft model	8 ft	2.44 m	8 ft	2.44 m
Platform width - 6 ft model	6 ft	1.83 m	6 ft	1.83 m
C Height - stowed	10 ft 1 in	3.07 m	10 ft 1 in	3.07 m
Length - stowed	42 ft 8 in	13.00 m	46 ft 9 in	14.25 m
Length - transport (jib tucked under)			39 ft 11 in	12.17 m
Width - axles retracted	8 ft 2 in	2.49 m	8 ft 2 in	2.49 m
Width - axles extended	11 ft	3.35 m	11 ft	3.35 m
🕞 Wheelbase	12 ft	3.66 m	12 ft	3.66 m
Ground clearance - center	1 ft 5.5 in	.44 m	1 ft 5.5 in	.44 m
PRODUCTIVITY				
Lift capacity	750 lbs	340 kg	500 lbs	227 kg
Platform rotation	160°		160°	
Vertical jib rotation			135°	
Turntable rotation	360° continuous		360° continuous	
Turntable tailswing - axle retracted	5 ft 6 in	1.68 m	5 ft 6 in	1.68 m
Turntable tailswing - axle extended	4 ft 1 in	1.24 m	4 ft 1 in	1.24 m
Drive speed - stowed	3.0 mph	4.8 km/h	3.0 mph	4.8 km/h
Drive speed - raised/extended below 80 ft	0.68 mph	1.1 km/h	0.68 mph	1.1 km/h
Drive speed - raised/extended above 80 ft	0.34 mph	.55 km/h	0.34 mph	.55 km/h
Gradeability - stowed**	40%		40%	
Turning radius - axle retracted: inside	13 ft 2 in	4.01 m	13 ft 2 in	4.01 m
outside	22 ft 2 in	6.75 m	22 ft 2 in	6.75 m
Turning radius - axle extended: inside	8 ft 6 in	2.59 m	8 ft 6 in	2.59 m
outside	18 ft 10 in	5.74 m	18 ft 10 in	5.74 m
Controls	12 V DC proportional		12 V DC proportional	
Tires - RT lug	445/65 D22.5		445/65 D22.5	
POWER				
Power source	Deutz BF4L 2011 4 cylinder turbo diesel 78 hp (58 kW)			
	Perkins 1104C-44 4 cylinder diesel 83 hp (62 kW)			
Auviliant neuror unit	Cummins B4.5 C80 4 cylinder diesel 80 hp (60 kW)   12 V DC 12 V DC			
Auxiliary power unit	12 V DC	200 1		2001
Hydraulic tank capacity	55 gal	208 L	55 gal	208 L
Fuel tank capacity	40 gal	151 L	40 gal	151 L
WEIGHT***				
4WD	44,340 lbs	20,112 kg	44,640 lbs	20,248 kg

STANDARDS COMPLIANCE ANSI A92.5, CSA B354.4, CE Compliance, AS 1418.10



#### RANGE OF MOTION S<sup>™</sup>-125



\* The metric equivalent of working height adds 2 m to platform height.

U.S. adds 6 ft to platform height. \*\* Gradeability applies to driving on slopes. See operator's manual for details regarding slope ratings. \*\*\* Weight will vary depending on options and/or country standards.

www.genieindustries.com



### SELF-PROPELLED TELESCOPIC BOOMS S<sup>™</sup>-120 & S<sup>™</sup>-125

# **Features**

### EASILY CONFIGURED TO MEET YOUR NEEDS

#### PLATFORM OPTIONS

- Steel 8 ft (2.44 m) (standard)
- Steel 6 ft (1.83 m)
- Steel 6 or 8 ft (1.83 or 2.44 m) tri-entry
- Steel 4 ft (1.22 m)
- Steel 5 ft (1.52 m)

#### **JIB OPTIONS**

- Non-jib
- 5 ft (1.52 m) jib boom

#### **POWER OPTIONS**

- Deutz turbo diesel 78 hp (58 kW)
- Perkins diesel 83 hp (62 kW)
- Cummins diesel 80 hp (60 kW)

#### **DRIVE/STEER OPTIONS**

- 4WD (standard)
- 4WS (standard)

#### AXLE

• Extendable axles (standard)

#### TIRE

• Rough terrain foam-filled (standard)

#### **STANDARD FEATURES**

#### MEASUREMENTS

#### S™-120

- 126 ft (38.58 m) working height
- 75 ft (22.86 m) horizontal reach
- 750 lb (340 kg) lift capacity

#### S™-125

- 131 ft 2 in (40.15 m) working height
- 80 ft (24.38 m) horizontal reach
- 500 lb (227 kg) lift capacity

#### PRODUCTIVITY

- · Self-leveling platform
- Hydraulic platform rotation
- Fully proportional Hall effect joystick controls
- Hydraulic oil cooler
- Drive enable
- AC power cord to platform
- Horn
- Hour meter
- Tilt alarm
- Alarm package
- 360° continuous turntable rotation
- Locking turntable covers
- Positive traction drive
- Two speed wheel motors
- Configurable controls to limit maximum height to 80 ft (24.38 m) or 100 ft (30.48 m)
- Ground control box cover

#### **POWER**

- · All engines are emissions compliant
- 12 V DC auxiliary power
- Anti-restart engine protection
- Auto engine fault shutdown

#### **OPTIONS & ACCESSORIES**

#### PRODUCTIVITY

- Platform swing gate
- · Half mesh platform inserts with swing gate
- Platform top auxiliary rail
- Arc Pro 275<sup>™</sup> Heavy-Duty Welder package
- Welder Ready package
- · Weld leads to platform
- Air line to platform
- Arctic hydraulic oil
- Arctic hose package
- Basic hostile environment kit
- Deluxe hostile environment kit
- Deluxe aircraft protection package (6 ft platform only)
- Thumb rocker steer
- Tool tray
- · Fluorescent tube caddy
- Pipe cradle (pair)
- Panel cradle package\*
- Platform work lights
- Front driving lights
- · Lockable platform control box covers
- \* Available on select models

#### POWER

- AC Generator Packages (3000 or 3500 watts)
- Cold Start Packages
- Diesel scrubber/spark arrestor muffler
- Diesel spark arrestor muffler (not available on Cummins engine)
- Retained key selector switch

#### **Genie United States**

18340 NE 76th Street P.O. Box 97030 Redmond, Washington 98073-9730

Telephone **(425) 881-1800** Toll Free in USA/Canada **800-536-1800** Fax (425) 883-3475

#### **Genie Europe**

The Maltings Wharf Road Grantham NG31 6BH U.K.

Telephone **+44 (0)1476 584333** Fax +44 (0)1476 584334

Email: infoeurope@genieind.com

**Distributed By:** 

#### Bigge Equipment Co.

10700 Bigge Avenue San Leandro, CA 94577 Phone: (877) 244-4380 or (510) 639-4041 Fax: (510) 877-3004 Email: cranesales@bigge.com Web site: www.bigge.com/crane-sales

Effective Date: July, 2007. Product specifications and prices are subject to change without notice or obligation. The photographs and/or drawings in this document are for illustrative purposes only. Refer to the appropriate Operator's Manual for instructions on the proper use of this equipment. Failure to follow the appropriate Operator's Manual when using our equipment or to otherwise act irresponsibly may result in serious injury or death. The only warranty applicable to our equipment is the standard written warranty applicable to the particular product and sale and we make no other warranty, express or implied. Products and services listed may be trademarks, service marks or trade-names of Terex Corporation, Genie Industries, Inc. and/or their subsidiaries in the U.S.A. and many other countries. Genie a Terex Company. Copyright © 2007 Terex Corporation.

S120 3.5K 0707G. Part No. 109371

#### www.genieindustries.com